

Figure 1. CD spectra of the P<sup>1</sup>, P<sup>2</sup>-bidentate Co(NH<sub>3</sub>)<sub>4</sub>PPS enantiomers 3 and 4 generated from the  $\alpha,\beta$ -bidentate Co(NH<sub>3</sub>)<sub>4</sub>ADP $\alpha$ S  $\alpha$ -P epimers.

dissection of the P<sup>1</sup>, P<sup>2</sup>-bidentate M<sup>111</sup>PPS units from the nucleotide-bearing metal complexes can be potentially accomplished by enzymatic cleavage or by an oxidation-elimination sequence. In this communication, the feasibility of this approach is demonstrated through the successful synthesis of and stereochemical assignments to the enantiomers of both P1,P2-bidentate Co111PPS and P<sup>1</sup>, P<sup>2</sup>-bidentate Cr<sup>111</sup>PPS.

The  $\alpha,\beta$ -bidentate Co(NH<sub>3</sub>)<sub>4</sub>ADP $\alpha$ S  $\alpha$ -P epimers<sup>6</sup> in a mixture (10 mL, 16.5 mM, pH 5) were separated by chromatography on a cycloheptaamylose column  $(1.5 \times 45 \text{ cm})$  by using 10 mM K<sup>+</sup>MES (pH 5.9, 4 °C) as eluant. Solutions containing the individual diastereomers, after concentrating in vacuo to 6 mM and adjusting the pH to 7, were treated with 1 equiv of NaIO<sub>4</sub> for 5 min and then with 8 equiv of mercaptoethanol for 5 min to affect oxidative cleavage of the ribose moiety. Liberation of the separate thiopyrophosphate metal complexes by  $\beta$ -elimination was then accomplished by treatment with 0.3 M aniline hydrochloride (pH 5). Product purification was carried out on a Dowex-50  $(H^+)$  column with water as the eluant. The spectroscopic properties of the Co(NH<sub>3</sub>)<sub>4</sub>PPS enantiomers obtained by use of this sequence in yields of ca. 20% are consistent with those expected  $\lambda_{max}$  520 nm; <sup>31</sup>P NMR (downfield from 0.1 M D<sub>3</sub>PO<sub>4</sub>) +50.6 (d) and +2.0 ppm (d), J = 24.6 Hz). The CD spectra of these enantiomers, shown in Figure 1, bear a mirror image relationship and differ from those of the precursor  $Co(NH_3)_4ADP\alpha S$ diastereomers<sup>6</sup> by a 3-fold reduction in ellipticity at the 525-nm  $\lambda_{max}$  and the appearance of a strong Cotton effect below 350 nm. Finally, solutions of the individual enantiomers stored at pH 4 and 4 °C for several days showed no loss of optical activity.

The applicability of the above-described oxidation-elimination sequence for affecting transformation of the base-labile and paramagnetic  $\alpha,\beta$ -bidentate  $Cr(H_2O)_4ADP\alpha S$  to the corresponding P<sup>1</sup>, P<sup>2</sup>-bidentate Cr(H<sub>2</sub>O)<sub>4</sub>PPS complexes was first tested by use of the diamagnetic complex  $\alpha,\beta$ -bidentate Rh- $(H_2O)_4ADP$ .<sup>7,8</sup> The structure and purity of P<sup>1</sup>, P<sup>2</sup>-bidentate  $Rh(H_2O)_4PP$  generated in this way were determined by <sup>31</sup>P NMR techniques.<sup>7</sup> Following this successful demonstration, the procedure outlined above, modified only at the oxidative cleavage step,<sup>9</sup> furnished the separate  $P^1$ ,  $P^2$ -bidentate  $Cr(H_2O)_4PPS$  enantiomers from pure  $\alpha,\beta$ -bidentate Cr(H<sub>2</sub>O)<sub>4</sub>ADP $\alpha$ S diastereomers.<sup>6</sup> In this case, the CD spectrum of the enantiomer derived from the  $\Lambda$  diastereomer precursor displays a positive Cotton effect at 610 nm ( $\theta$  = +100 deg cm<sup>2</sup>/dmol) while that coming from the  $\Delta$  diastereomer shows a negative Cotton effect of the same wavelength and intensity.

The availability of the pure Co<sup>III</sup>PPS and Cr<sup>III</sup>PPS enantiomers will in future studies allow us to make configurational assignments at the thiophosphoryl centers of bidentate Cr(III) or Co(III) complexes of ATP $\gamma$ S and ADP $\beta$ S as well as to probe the stereospecificity of enzymes which in vivo process MgPP.

Acknowledgment. We are grateful to P. Frey for helpful discussions and to the American Hearth Association (83918) and the National Institutes of Health (GM-28688 and ES-00111) for support.

## Indirect Electrooxidation of Amines to Nitriles Using Halogen Ions as Mediators<sup>1</sup>

Tatsuya Shono,\* Yoshihiro Matsumura, and Kenji Inoue

Department of Synthetic Chemistry Faculty of Engineering, Kyoto University Yoshida, Sakyo, Kyoto 606, Japan Received June 1, 1984

Indirect electrooxidation using mediators makes it possible to achieve the oxidation of organic compounds with a catalytic amount of chemical oxidizing agent (mediator).<sup>2</sup> Electrooxidation of amines to nitriles has been developed using direct oxidation<sup>3a-d</sup> as well as using nitroxyl radical<sup>3e</sup> as the mediator. This report describes oxidation of amines 1 to nitriles 2 by electrooxidation using halogen ions as mediators (Scheme I).

In a typical procedure, a solution of octylamine (517 mg, 4 mmol) in methanol (30 mL) containing NaBr (618 mg, 6 mmol) was placed in a cell equipped with a carbon rod cathode (8 mm  $\phi$ ) and a platinum anode (2 × 2 cm). The distance between two electrodes was 3 mm and no diaphragm was used. A constant current (0.3 A, 75 mA/cm<sup>2</sup>, terminal voltage 5-7 V) was passed through the cell at about 10 °C with external cooling. After 8.6 F/mol of electricity was passed, the yield (95%) of heptyl cyanide was determined by GLC method. Then, solvent was evaporated in vacuo at room temperature, and the residue was poured into water. The product, heptyl cyanide, was extracted with CH<sub>2</sub>Cl<sub>2</sub> and isolated by bulb-to-bulb distillation (400 mg, 3.20 mmol, 80%).<sup>4</sup> The reaction conditions and the yields of nitriles are summarized in Table I.

The yields of heptyl cyanide from octylamine were satisfactory when bromides were used as the supporting electrolyte (KBr, 76%; LiBr·H<sub>2</sub>O, 73%; Et<sub>4</sub>NBr, 95%), whereas the use of KI or NaCl gave poor results (KI, 28%; NaCl, 26%),<sup>5</sup> and using Et<sub>4</sub>NOTs did not afford the corresponding nitrile.<sup>5</sup>

The reaction pathway for the formation of nitriles from amines could be described as Scheme II. The reaction of oxidized active species "Br<sup>+</sup>"  $(3)^6$  with 1 in the presence of bases<sup>7</sup> formed by cathodic reaction will yield bromoamines 4 as the first intermediates, which are then converted to imines 5 through dehydrobromination. The intermediates 5 will again react with 3 to yield nitriles 2.

The formation of adiponitrile from 1,2-diaminocyclohexane (Table I, entry 8) requires carbon-carbon bond fission between two carbon atoms bearing the amino groups. Several mechanisms

<sup>(7)</sup> Lin, I.; Knight, W. B.; Ting, S.-J.; Dunaway-Mariano, D. Inorg. Chem.

**<sup>1984</sup>**, 23, 988. (8) Like  $Cr(H_2O)_4ADP\alpha S$ ,  $Rh(H_2O)_4ADP$  is sensitive to base-catalyzed

<sup>(9)</sup> The oxidations of the  $Cr(H_2O)_4ADP\alpha S$  and  $Rh(H_2O)_4ADP$  were both carried out at pH 6 rather than 7.

Electroorganic Chemistry. 87.
 For example, see: Shono, T. Tetrahedron 1984, 40, 811

<sup>(3) (</sup>a) Barnes, K. K.; Mann, C. K. J. Org. Chem. 1967, 32, 1474. (b) Hampson, N. A.; Lee, J. B.; MacDonald, K. I. Electrochim. Acta 1972, 17, 921. (c) Blackham, A. U.; Kurak, S.; Palmer, J. L. J. Electrochem. Soc. 1975, 122, 1081. (d) Feldhues, U.; Schäfer, H. J. Synthesis 1982, 145. (e) Semmelhack, M. F.; Schmid, C. R. J. Am. Chem. Soc. 1983, 105, 6732.

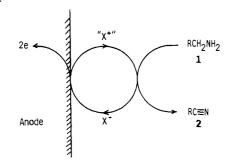
<sup>(4)</sup> IR (neat) 2250 cm<sup>-1</sup>; NMR (CCl<sub>4</sub>)  $\delta$  0.90 (t, 3 H, J = 4 Hz), 1.00–1.93 (m, 10 H), 2.27 (t, 2 H, J = 6 Hz). The purity of the distillate was more than 97% based on its NMR and GLC analyses.

<sup>(5)</sup> The amine was almost consumed, and formation of a variety of unidentified high-boiling products was observed by GLC. (6) "Br<sup>+</sup>" denotes the positive bromine species anodically generated from

bromide anion.

<sup>(7)</sup> For examples of electrogenerated base, see: (a) Baizer, M. M.; Chruma, J. L.; White, D. A. Tetrahedron Lett. 1973, 5209. (b) Allen, P. M.; Hess, U.; Foote, C. S. Synth. Commun. 1982, 12, 123. (c) Iversen, P. E.; Lund, H. Tetrahedron Lett. 1969, 3523. (d) Shono, T.; Kashimura, S.; Ishizaki, K.; Ishige, O. Chem. Lett. 1983, 1311. (e) Shono, T.; Kashimura, S.; Nogusa, H. J. Org. Chem. 1984, 49, 2043.

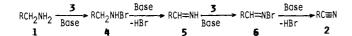
Scheme I



Indirect ElectrooxIdation

Scheme II

 $Br^{-} \xrightarrow{-2e} "Br^{+}"$ ;  $Na^{+} \xrightarrow{+e} CH_{3}ONa + \frac{1}{2}H_{2}$ 



Scheme III

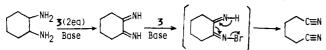


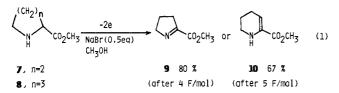
Table I. Electrooxidation of Amines to Nitriles<sup>a</sup>

entry	amines	electricity passed, F/mol	yield of nitriles, % <sup>b</sup>
1	CH <sub>3</sub> (CH <sub>2</sub> ) <sub>7</sub> NH <sub>2</sub>	8.6	80 (95) <sup>c</sup>
2	CH <sub>3</sub> (CH <sub>2</sub> ) <sub>5</sub> NH <sub>2</sub>	8.6	79 (90)°
3	$Ph(CH_2)_n NH_2, n = 1$	7.0	50
4	n = 3	8.7	81
5	n = 4	8.7	82
6	<i>p</i> -CH <sub>3</sub> C <sub>6</sub> H <sub>4</sub> CH <sub>2</sub> NH <sub>2</sub>	8.4	64
7	CH2NH2	6.4	81
8	NH <sub>2</sub> NH <sub>2</sub>	8.4	60 <sup><i>d</i></sup>
9	PhCH <sub>2</sub> C(NH <sub>2</sub> )HCO <sub>2</sub> H	5.7	80e

<sup>a</sup>CH<sub>3</sub>OH (30 mL)-NaBr (6 mmol)-amine (4 mmol). <sup>b</sup>Isolated yield. <sup>c</sup>Determined by GLC. <sup>d</sup>Adiponitrile. <sup>e</sup>Phenylacetonitrile.

are possible; a plausible route is exhibited in Scheme III.

The intermediary formation of imines 5 was supported by the observation that the oxidation of  $\alpha$ -amino acid esters 7 and 8 gave the imine derivatives 9<sup>8</sup> (80%) and 10 (67%), respectively (eq 1).



The electrooxidation of phenylalanine under our reaction conditions gave phenylacetonitrile (80%). Similar results were obtained with the corresponding methyl ester (76% yield of phenylacetonitrile).

Acknowledgment. Thanks the Ministry of Education, Science, and Culture, Japan, for a Grant-in-Aid for Special Project Research (1) (No. 57118003 and 58110003).

Registry No. octylamine, 111-86-4; hexylamine, 111-26-2; benzenemethanamine, 100-46-9; benzenepropanamine, 2038-57-5; benzenebutanamine, 13214-66-9; 4-methylbenzenemethanamine, 104-84-7; 1,3benzodioxole-5-methanamine, 2620-50-0; 1,2-cyclohexanediamine, 694-83-7; phenylalanine, 63-91-2; octanenitrile, 124-12-9; hexanenitrile, 628-73-9; benzonitrile, 100-47-0; benzenepropanenitrile, 645-59-0; benzenebutanenitrile, 2046-18-6; 4-methylbenzonitrile, 104-85-8; 1,3benzodioxole-5-carbonitrile, 4421-09-4; adiponitrile, 111-69-3; phenylacetonitrile, 140-29-4.

## Reversible Formal Alkene Insertion into a Chelated Platinum-Alkyl Bond

Thomas C. Flood\* and Steven P. Bitler

Department of Chemistry University of Southern California, University Park Los Angeles, California 90089-1062 Received March 29, 1984

The well-know insertion of alkenes into metal-alkyl bonds is central to many transition-metal-catalyzed reactions. Nevertheless, there are extremely few cases where observation of the key C-C bond-forming step (eq 1) is possible in a structurally and kinetically

$$M(alkene)R + L \rightleftharpoons M - - C - R + L \rightleftharpoons M - C - C - R$$
(1)

well-defined way. A number of examples of isolable, or at least spectroscopically detectable,  $L_nM(alkene)R$  complexes of essentially cis configuration are extant,<sup>1</sup> but in only one highly contrained case<sup>1k</sup> is any insertion<sup>2</sup> reaction observed.<sup>3</sup> In contrast, examples of insertions arising from reaction mixtures whose intermediate components are structurally ill-defined are myriad.<sup>4</sup> The absence of a detailed understanding of this important reaction represents a gap in our knowledge of organometallic reactivity.

We wish to report the preparation and thermal rearrangement of a chelated (2,2-dimethyl-4-penten-1-yl)platinum complex wherein we have been able to observe a reversible alkene insertion into the Pt-alkyl bond. This organic ligand exhibits unusual thermal stability. Still, we believe its chelate complexes are likely to be relatively unstrained and flexible. Thus, it and its structural varients are likely to afford us the opportunity to carry out detailed structure-reactivity studies of the important M(alkene)alkyl insertion-elimination reaction in a variety of metal systems.

Complex 1 (as the  $BF_4^-$  salt), a stable solid, is readily prepared by treatment of  $2^5$  with AgBF<sub>4</sub> in acetone (eq 2).<sup>8</sup> Treatment

0002-7863/84/1506-6076\$01.50/0 © 1984 American Chemical Society

<sup>(8)</sup> Poisel, H.; Schmidt, U. Chem. Ber. 1975, 108, 2547.

<sup>(1) (</sup>a) Lehmkuhl, H.; et al. J. Organomet. Chem. 1982, 228, C1-C3. (b) Oliver, A. J.; Graham, W. A. G. Inorg. Chem. 1971, 10, 1165-1169. (c) Green, M. L. H. Pure Appl. Chem. 1978, 50, 27-35. (d) Schrock, R. R.; Sharp, P. R. J. Am. Chem. Soc. 1978, 100, 2389-2399. (e) Werner, H.; Werner, R. J. Organomet. Chem. 1979, 174, C63-C66. (f) Schubert, U.; et al. Angew. Chem., Int. Ed. Engl. 1980, 19, 809-810. (g) Clark, H. C.; Jablonski, C. R.; Von Werner, K. J. Organomet. Chem. 1974, 82, C51-C52. (h) Bennett, M. A.; Chee, H.-K.; Jeffery, J. C. Inorg. Chem. 1979, 18, 1071-1076. (i) Benn, R. J. Organomet. Chem. 1982, 238, C27-C30 and references therein. (j) Lehmkuhl, H.; Tsien, Y. L.; Janssen, E.; Mynott, R. Chem. Ber. 1983, 116, 2425-2436. (k) Coulson, D. R. J. Am. Chem. Soc. 1969, 91, 200-202.

<sup>(2)</sup> For simplicity, in this paper we will use the term "insertion" to mean formal insertion, or the formation M-C-C-R from a M(alkene)R complex, regardless of the mechanism.

<sup>(3)</sup> Probably the best defined example of a reversible alkene insertion is that wherein  $(C_3Me_3)_2MMe$  (M = Yb, Lu) is reported to react cleanly with propene to yield the isobutylmetal derivative (Watson, P. L. J. Am. Chem. Soc. 1982, 104, 337-339). Labeling experiments indicate that the insertion is reversible (Watson, P. L.; Roe, D. C. J. Am. Chem. Soc., 1982, 104, 6471-6473). As expected for a d<sup>0</sup> complex, the presumed M(alkene)R intermediate cannot be observed.

<sup>(4)</sup> For example: (a) Chien, J. C. W., Ed. "Coordination Polymerization"; Academic Press: New York, 1975. (b) Boor, J. "Ziegler-Natta Catalysis and Polymerizations"; Academic Press: New York, 1979. (c) Heck, R. F. Adv. Catal. 1977, 26, 323-349.